nature materials

Article

https://doi.org/10.1038/s41563-023-01664-4

Transiently delocalized states enhance hole mobility in organic molecular semiconductors

Received: 13 October 2022

Accepted: 14 August 2023

Published online: 14 September 2023



Samuele Giannini ® ^{1,8} >, Lucia Di Virgilio ^{2,8}, Marco Bardini ¹, Julian Hausch ³, Jaco J. Geuchies ², Wenhao Zheng ® ², Martina Volpi ® ⁴, Jan Elsner ® ⁵, Katharina Broch ³, Yves H. Geerts ^{4,6}, Frank Schreiber ® ³, Guillaume Schweicher ® ⁴, Hai I. Wang ® ^{2,7} >, Jochen Blumberger ® ⁵, Mischa Bonn ® ² & David Beljonne ® ¹

Evidence shows that charge carriers in organic semiconductors self-localize because of dynamic disorder. Nevertheless, some organic semiconductors feature reduced mobility at increasing temperature, a hallmark for delocalized band transport. Here we present the temperature-dependent mobility in two record-mobility organic semiconductors: dinaphtho[2,3-b:2',3'-f]thieno[3,2-b]-thiophene (DNTT) and its alkylated derivative, C8-DNTT-C8. By combining terahertz photoconductivity measurements with atomistic non-adiabatic molecular dynamics simulations, we show that while both crystals display a power-law decrease of the mobility (μ) with temperature (T) following $\mu \propto T^{-n}$, the exponent ndiffers substantially. Modelling reveals that the differences between the two chemically similar semiconductors can be traced to the delocalization of the different states that are thermally accessible by charge carriers, which in turn depends on their specific electronic band structure. The emerging picture is that of holes surfing on a dynamic manifold of vibrationally dressed extended states with a temperature-dependent mobility that provides a sensitive fingerprint for the underlying density of states.

Recent computational^{1–4} and experimental^{5–9} studies on molecular semiconductors have provided compelling evidence that charge carriers (holes or electrons) form partially delocalized quantum objects 'halfway' between waves and particles. Thermal disorder between the weakly bound molecules in these molecular systems prevents full wave-like delocalization, while sizable electronic couplings (H_{kl} , where k and l represent two interacting molecules) and small nuclear reorganization

energies (λ) prevent full localization^{1,10}. Several experimental investigations (by time-of-flight¹¹, Hall effect^{12,13}, space-charge-limited current¹⁴ and transient photoconductivity measurements¹⁵), conducted on high-mobility low-disorder single-crystal organic semiconductors (OSs) have reported increasing mobility with decreasing temperature, following a power-law relation $\mu \propto T^{-n}$ with n ranging from -0.5 to -3. The reason for the large span in n values is, however, unclear.

¹Laboratory for Chemistry of Novel Materials, University of Mons, Mons, Belgium. ²Max Planck Institute for Polymer Research, Mainz, Germany. ³Institut für Angewandte Physik, Universität Tübingen, Tübingen, Germany. ⁴Laboratoire de Chimie des Polymères, Faculté des Sciences, Université Libre de Bruxelles (ULB), Bruxelles, Belgium. ⁵Department of Physics and Astronomy and Thomas Young Centre, University College London, London, UK. ⁶International Solvay Institutes for Physics and Chemistry, Université Libre de Bruxelles (ULB), Bruxelles, Belgium. ⁷Nanophotonics, Debye Institute for Nanomaterials Science, Utrecht University, Utrecht, The Netherlands. ⁸These authors contributed equally: Samuele Giannini, Lucia Di Virgilio.
©e-mail: samuele.giannini@umons.ac.be; h.wang5@uu.nl; bonn@mpip-mainz.mpg.de; david.beljonne@umons.ac.be

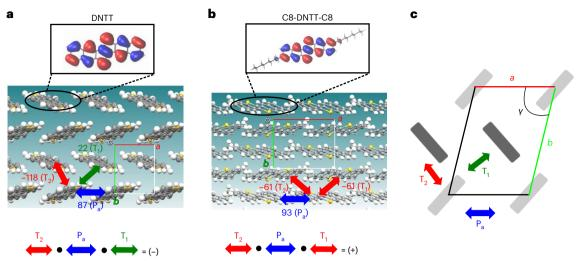


Fig. 1 | **Molecular herringbone layer packing for the investigated OSs. a,b,** The three strongest nearest-neighbour couplings are represented in the a-b plane of DNTT (**a**) and C8-DNTT-C8 (**b**). Alkyl side chains have been replaced by methyl groups for clarity; however their presence has an impact on the molecular packing of the two systems, as described in Supplementary Note 24. The density functional theory highest occupied molecular orbitals (HOMOs) of single molecules are depicted as isosurfaces for both systems, shown in the views

at the top. The positive (negative) coupling-sign relationship characterizing C8-DNTT-C8 (DNTT) is represented by coloured arrows and described in detail in the text (same colours have been used for equivalent coupling values). \mathbf{c} , Representation of a general two-dimensional unit cell. In all panels, the unit cell axes a and b are shown in red and lime, respectively (axis c is eclipsed by the other two), γ represents the angle between a and b axes and a the origin of the reference frame.

On the theoretical front, the so-called transient localization scenario^{2,4,16} has been developed to understand the intriguing dichotomy between extended and localized states concomitantly contributing to the thermally accessible band spectrum^{2,17}. Localized states form preferentially at the band edges. Still, the charge carriers can undergo transient quantum (de)localization owing to thermal disorder, provided that higher-energy extended states are thermally accessible to enable these dynamic excursions⁴. This is reminiscent of mobility $edge\,theory ^{18}\,but\,in\,a\,dynamic\,energy\,landscape\,due\,to\,nuclear\,motion$ (mostly low-frequency crystal phonons involving the rigid-body motion of the interacting molecules). Fratini et al. formalized this picture in the so-called transient localization theory^{2,16,19,20}. By assuming the relaxation time approximation², the authors derived a simple analytical formula in which the mobility is directly proportional to the (square of the) carrier localization length and inversely proportional to the temperature and to the fluctuation time (which depends on the period of intermolecular oscillations). Although transient localization theory has been successfully applied to reconcile many experimental features of OSs and to derive design rules for the discovery of high-mobility OSs^{20,21}, many subtleties of charge transport in OSs remain enigmatic.

Here, by combining non-adiabatic molecular dynamics simulations^{4,22-25} in the framework of atomistic fragment orbital-based surface hopping (FOB-SH)^{4,25,26} with ultrafast terahertz (THz) spectroscopy, we show how two representative high-mobility OSs (namely DNTT and its alkylated derivative, C8-DNTT-C8) that differ only by the presence of alkyl side chains feature marked differences in their *T*-dependent charge carrier mobility. The use of efficient numerical approaches to solve the electronic time-dependent Schrödinger equation coupled to the nuclear motion, combined with advanced THz conductivity measurements, provides atomistic resolution in understanding structure–property relationships.

DNTT and C8-DNTT-C8 are among the best-performing molecular OSs, with a charge carrier mobility of up to 8–13 cm² V⁻¹ s⁻¹ in organic field-effect transistors (OFETs)²⁷⁻²⁹. Several experimental and theoretical studies have been devoted to DNTT³⁰⁻³³ and, more recently, also to C8-DNTT-C8²⁹. Both materials benefit from a favourable two-dimensional charge transport character within the herringbone

layer (Fig. 1) and reduced dynamic disorder, which favours high charge carrier mobilities 29 . Surprisingly, few studies have been devoted to their T-dependent mobility. In DNTT, the mobility measured in OFETs was almost T independent 34,35 , a result seemingly at odds with the band-like behaviour expected for such a high-mobility semiconductor.

We report in the following an unforeseen relationship between the temperature-dependent mobility and the electronic structure topology of these two OSs. In both materials, our combined experimental-theoretical investigations show that the mobility increases as the temperature decreases from 400 to 78 K, yet at a substantially higher rate in C8-DNTT-C8 than in DNTT. Our modelling reveals that such a different evolution is driven by distinctive features in their electronic band structures, namely the different relative signs of the couplings and the degree of in-plane coupling anisotropy. In DNTT, this results in relatively localized tail states at the top of the valence band featuring similar extensions at varying temperatures. By contrast, C8-DNTT-C8 shows increasingly delocalized states at the valence band edge as the temperature decreases. As a result, charge carriers can thermally access more extended states, giving rise to a higher mobility in C8-DNTT-C8, particularly at lower temperatures, and hence the stronger fall-off of μ with T (as confirmed by THz measurements).

Photo-induced conductivity of DNTT and C8-DNTT-C8

We employ contact-free THz spectroscopy on polycrystalline films of DNTT and C8-DNTT-C8 deposited on fused silica (information in Supplementary Figs. 1–3). Optical-pump-THz-probe (OPTP) experiments allow the optical injection of charge carriers by a femtosecond laser pulse, and the probing of the transient photoconductivity by a THz pulse (with a bandwidth up to -2 THz)^{36,37}. Photogenerated free carriers in OSs absorb THz radiation, resulting in an attenuation (ΔE) of the transmitted THz field E. The photoconductivity σ can be inferred from $\sigma \propto -\Delta E/E$, using the thin-film approximation (equation (1) in the Methods)^{38,39}. The time evolution of σ can be tracked as a function of pump–probe delay with subpicosecond time resolution, and is proportional to $\phi \mu$ (the product of carrier mobility μ and free carrier generation quantum yield ϕ ; Fig. 2 caption). A detailed description of the OPTP spectroscopy is in the Methods and Supplementary Note 2.

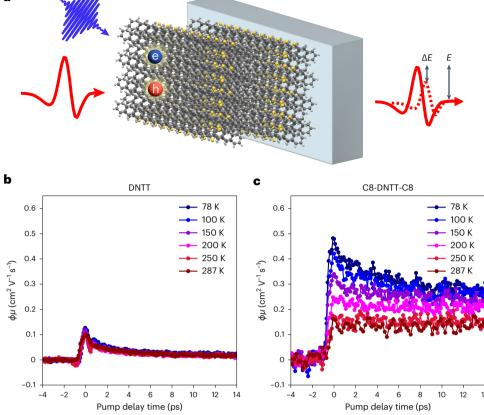


Fig. 2| *T*-dependent photoconductivity studies by OPTP spectroscopy in **DNTT and C8-DNTT-C8. a**, Schematic illustration of the OPTP spectroscopy. h, hole; e, electron. **b,c**, Photoconductivity dynamics of DNTT (**b**) and C8-DNTT-C8 (**c**) as a function of temperature. The photoconductivity σ is proportional to the product of the density of photoexcited free charges N and the mobility μ , following $\sigma = Ne\mu = (N_{abs\ vol}\phi)e\mu$, where $N_{abs\ vol}, \phi$ and e represent the

number of absorbed photons per volume, the photon-to-free-charge conversion quantum yield and the elementary charge, respectively. For a fair comparison between DNTT versus C8-DNTT-C8, the photoconductivity is normalized to $N_{\rm abs,vol}$, or equivalently $\phi\mu$ (equation (1); Methods), following beyond-bandgap excitation (by 3.1 eV pulses).

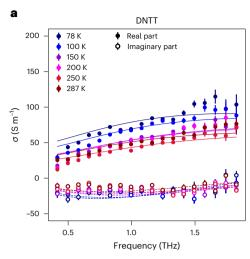
We conducted T-dependent photoconductivity measurements in the range 78–300 K (Fig. 2b,c). At any given T, the photoconductivity (normalized by the number of absorbed photons per volume), or equivalently $\phi\mu$ in both samples, builds up in -1 ps and lasts for more than 1 ns following a minor decay in the first 10 ps (Supplementary Fig. 4). Two important conclusions can be immediately drawn. First, at room temperature (r.t.), C8-DNTT-C8 displays a much higher photoconductivity than DNTT (by a factor of -1.5; Fig. 2 and Supplementary Fig. 5), in agreement with the literature 29 . Second, the photoconductivity (and hence carrier mobility) of both materials increases with decreasing temperature, suggesting a band-like transport. While this T-dependent photoconductivity trend is barely visible in DNTT, it is very pronounced in C8-DNTT-C8 (at 78 K, the mobility is three times larger than at r.t.), irrespective of the film thickness (Supplementary Figs. 5, 6 and 7a,b).

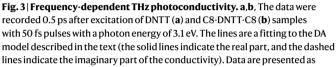
To obtain further insights into the *T*-dependent photoconductivity in Fig. 2b,c, we recorded the complex frequency-resolved photoconductivity at various temperatures (at a fixed pump–probe delay of -0.5 ps). In the temperature range studied, the photoconductivity is dominated by the real part of the conductivity (Fig. 3), indicating that free carrier conduction dominates the THz photoresponse³⁶. Most notably, at odds with a pure Drude-like response⁴⁰, the real part of the photoconductivity increases with frequency, a characteristic hallmark of the transient localization of the charge carrier induced by dynamic disorder^{19,41}. Such behaviour has been observed previously in rubrene, by both field-effect transistor and photoconductivity studies⁴²⁻⁴⁴.

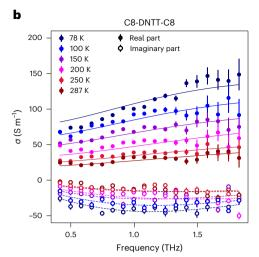
Fratini et al. derived an important phenomenological Drude–Anderson (DA) model⁴¹ to interpolate between the Drude-like response of diffusive carriers and the finite-frequency peak expected for Anderson localization (see details in Methods). An adequate description of the photoconductivity data using the DA model can be obtained assuming a temperature-independent inelastic scattering time $\tau_{\rm in}$ (Methods and Supplementary Fig. 9a,b). From the DA fitting, we find that $h/\tau_{\rm in}$ (with h being the Planck's constant) is around 9 meV for DNTT and 16 meV for C8-DNTT-C8, in the typical range of other OSs^{16,45}. These values are also in line with the related timescale found by computing the power spectral density of the coupling fluctuations (Supplementary Fig. 27). The fitting procedure yields a T-independent elastic scattering time τ (h/τ of 198 meV and 300 meV) and backscattering time τ_b (h/τ_b of 20 meV and 30 meV) for DNTT and C8-DNTT-C8, respectively (Supplementary Fig. 9).

Transport parameters and thermal disorder

We start our computational analysis by evaluating the internal reorganization energies (λ) and electronic couplings (H_{kl}) within the herringbone layer crystal structure (Fig. 1c) of DNTT and C8-DNTT-C8 (Table 1). We note that the two systems show similar unit cell areas (Supplementary Table 2), which is important for a one-to-one comparison between the two (that is, μ is proportional to the square of the lattice spacing²¹). In Table 1, we show that in both DNTT and C8-DNTT-C8, hole transfer couplings are sizable, exceeding half of the reorganization energy for some of the closest nearest-neighbour pairs ($H_{kl} > \lambda/2$). In this regime,







conductivity values (Methods), with the ratio ($\Delta E/E$) between mean values of the Fourier transform of the signals. Estimated error bars represent the error propagated from the standard error on the Fourier transform of the signals and are produced from 100 experiments.

charges can delocalize over multiple molecules. Consequently, the small polaron hopping model breaks down^{1,10}. This is the first important observation defining high-mobility OSs^{3,4}. Thus, alternative transport theories (for example, transient localization theory) or direct numerical approaches (for example, FOB-SH) are called for. We also note that in this regime, the delocalization of the charge is limited by the strength of both local and non-local electron-phonon couplings³. To explicitly account for dynamic thermal disorder, we evaluate the time-dependent Hamiltonian (equation (5)) along FOB-SH trajectories by explicitly calculating both diagonal and off-diagonal elements on the fly (Supplementary Note 14). We find that both systems show relatively small coupling fluctuations, σ_V , compared to their mean values, V, with $V = \langle H_{kl} \rangle$, especially in the P_a direction (see Fig. 1), where σ_V is about four to five times smaller than V. The small thermal disorder partly explains the large mobilities in these materials²⁹. We also find that site energy fluctuations, as well as electronic coupling fluctuations, increase with increasing temperature as expected for an increased thermal disorder. in line with the situation in other OSs⁴⁶. In Supplementary Note 12, we point out that holes are more mobile than electrons and should represent the majority of carriers probed by our OPTP measurements.

Coupling-sign relationship and band structure anisotropy

The transient localization theory predicts that in molecular semiconductors characterized by a two-dimensional herringbone layer packing, the shape of the density of states (DOS) as well as the degree of localization of the states at the top of the valence band (or at the bottom of the conduction band) is intimately related to the sign combination and relative magnitude of the three largest nearest-neighbour electronic couplings. For holes, a positive product of 'signed' nearest-neighbour couplings (in the following referred to as 'positive coupling-sign relation') in combination with isotropic electronic couplings (that is, similar in magnitude) yields a large carrier delocalization and thus, fast hole carrier transport. The opposite is valid for electron transfer systems. The same conclusions can be drawn from the explicit numerical propagation of the wavefunction using FOB-SH non-adiabatic dynamics^{4,47}.

In this respect, C8-DNTT-C8 features a positive coupling-sign relationship when considering the nearest-neighbour hole transfer couplings (Fig. 1b) and exhibits only weak anisotropy in electronic couplings within the herringbone layer (Fig. 1c). By contrast,

Table 1 | Calculated electronic couplings H_{kl} for the nearest-neighbour crystal pairs along different directions (P_a , T_1 , T_2 as defined in Fig. 1), and values from the literature. Dir., direction; Lit., values from the literature; Dist., distance; all values are in millielectronvolts except distances, in angstroms

System	Dir.	Dist.	H _{kl} (POD) ^a	H _{kl} (AOM) ^b	H _{kl} (Lit.)	λ°
DNTT	Pa	6.187	87.4	80.0	84.8 ^d , 81 ^e	 134
	T ₁	5.148	21.5	26.9	37.2 ^d , 28 ^e	
	T ₂	4.886	-117.9	-113.8	–119.0 ^d , –94 ^e	
C8-DNTT-C8	Pa	5.987	93.1	83.6	78.9 ^d	— 147
	Т	4.941	-60.7	-56.2	-60.3 ^d	

^aProjection operator-based diabatization (POD) reference couplings are obtained as detailed in Supplementary Note 8. ^bParametrized analytic overlap method (AOM) results are obtained as described in Supplementary Note 9. ^cReorganization energies are computed with equation (3) reported in Supplementary Note 8. ^cTaken from ref. 29. All parameters refer to hole carriers (note that the unit cell geometry was pre-optimized in ref. 29). ^cTaken from ref. 31.

DNTT yields an unfavourable combination (Fig. 1a) with a negative coupling-sign relation for hole transfer (that is, a negative product of signed nearest-neighbour couplings) and a high degree of anisotropy. The consequences on the band structure of these two materials are already visible when computing the DOS for the frozen crystals at 0 K (black line in Supplementary Fig. 17). Interestingly, while the DOS of DNTT peaks at the top of the valence band, it peaks at the bottom of the corresponding band in C8-DNTT-C8. This outcome directly results from the phase relationship between interacting hole wavefunctions in the herringbone plane and substantially affects the spatial extension of the states and their mobility with temperature, as explained in the following.

Delocalization of the states

The time-dependent electronic Hamiltonian (equation (5)) computed along FOB-SH trajectories can be diagonalized to investigate the effect of the temperature and coupling-sign relationship on both the DOS and the localization of the valence band states in DNTT and C8-DNTT-C8.

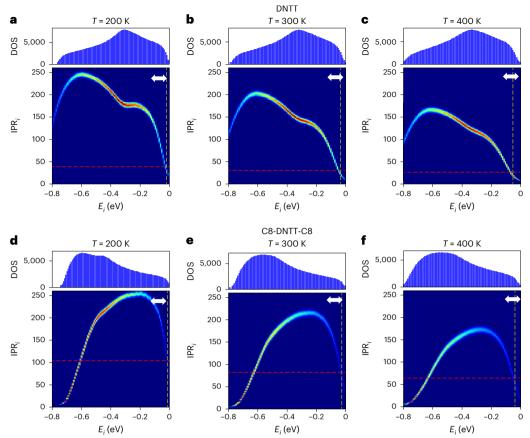


Fig. 4 | **DOS** and **state-resolved IPR.** \mathbf{a} - \mathbf{c} , DNTT. \mathbf{d} - \mathbf{f} , C8-DNTT-C8. Top figures depict the DOS at different temperatures (left to right, T = 200 K, 300 K, 400 K). Bottom figures display two-dimensional histograms correlating the delocalization of the valence band states, quantified by binning IPR $_i$ (equation (8)), versus their energies (E_i), for different configurations. The states become denser going from regions coloured in light blue to yellow to red (where the states are more concentrated). DOS and state-resolved IPR (IPR $_i$) are computed from Hamiltonians extracted from around 200 FOB-SH trajectories (they include the

effect of thermal disorder). Vertical dashed yellow lines indicate (the average) band active state energy a ($\langle E_a \rangle$, where the angular brackets indicate an average over trajectories and time), which increases with increasing thermal energy. Horizontal dashed red lines are used to indicate the Boltzmann average IPR of the valence band states ($\langle \text{IPR} \rangle_B$). The white arrows indicate the thermally accessible valence band tail regions for the charge. Note how in DNTT the $\langle \text{IPR} \rangle_B$ is weakly dependent on the temperature, while in C8-DNTT-C8 it decreases comparably more strongly with increasing temperature.

Looking at the top panels in Fig. 4, we observe that the DOS of both materials increasingly broadens with increasing thermal disorder; that is, a larger number of tail states appear at higher temperatures (Supplementary Fig. 17). In the bottom panels of Fig. 4, we superimpose the DOS with the inverse participation ratio IPR_i, defined in equation (8) for a given state, i, binned over configurations (i.e., different time steps). This quantity is related to the number of molecules over which state *i* is delocalized. The larger IPR_i, the more delocalized (on average) the states that the charge carrier can thermally access. Thus, this IPR-resolved DOS gives information about the spatial extent of the valence band states as a function of their energy. In DNTT (Fig. 4a-c), we observe that, at all temperatures, the top of the valence band is formed by a dense manifold of relatively localized states. This delocalization can be quantified by a Boltzmann average of the states IPR, yielding $\langle IPR \rangle_B \approx 30$ at 300 K (horizontal dashed red line), where the brackets represent a thermal and configuration average as described in ref. 47. The most delocalized states, which are thermally inaccessible around r.t., are instead located in the middle of the valence band at $E_i \approx -600$ meV (IPR_i \approx 200 at 300 K). The situation is strikingly different in the case of C8-DNTT-C8 (Fig. 4d-f). Thermally accessible states with a very high delocalization are now found at the top of the valence band, within a few $k_{\rm B}T$ of the band edge $(k_{\rm B}, {\rm Boltzmann\,constant}; {\rm for\,example}, \langle {\rm IPR} \rangle_{\rm B} \approx 80$ at 300 K, horizontal dashed red line). A dense manifold of localized states is instead predicted at the bottom of the valence band. This is a

remarkable consequence of the sign combination, which is favourable (positive coupling-sign relation) for C8-DNTT-C8, but not for DNTT.

Temperature-dependent charge carrier mobility

We turn to the main outcome of this work, namely the comparison between the simulated and measured T dependence of μ in DNTT versus C8-DNTT-C8. We extracted the d.c. conductivity from frequency-resolved conductivity spectra and the related mobility based on the DA model (Methods). Our analysis, in Fig. 5, reveals that the mobility follows a power-law dependence, $\mu \propto T^{-n}$, with $n = 0.5 \pm 0.1$ in DNTT and $n = 1 \pm 0.1$ in C8-DNTT-C8. According to the DA model, such power laws are a consequence of the joint effect of the factor \mathcal{T}^1 in the mobility expression in equation (4) and the T dependence of the diffusion coefficient, $D \approx L^2/2\tau_i n$. In Supplementary Fig. 10, we show that D is roughly T independent in C8-DNTT-C8, yielding an overall T dependence of the mobility of T^{-1} . By contrast, D in DNTT is weakly thermally activated, explaining the smaller n for μ in DNTT compared to C8-DNTT-C8. From this analysis, we also found that charges in C8-DNTT-C8 travel larger distances as they are characterized by a squared localization length, L^2 , of about 600 Å², whereas for DNTT, L^2 is about 400 Å² at r.t. (Methods). To confirm the DA fitting results, we directly use the T-dependent photoconductivity data normalized to the absorbed photon density, equivalently $\phi\mu$ (equation (1)), as shown in Fig. 2b,c. Our analysis unveils that $\phi\mu$ also follows

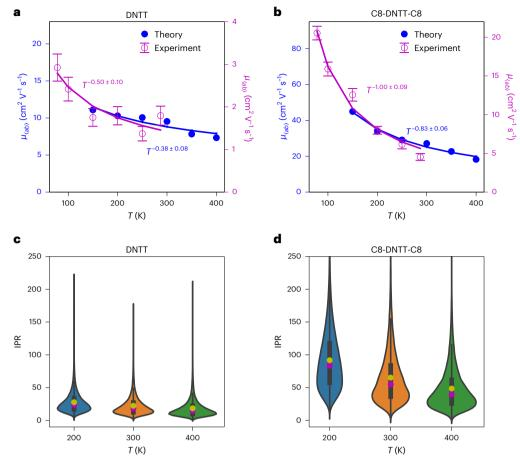


Fig. 5 | **Temperature-dependent IPR and experimental and theoretical charge mobilities for DNTT and C8-DNTT-C8. a, b,** Experimental μ obtained from the DA model (magenta data) and theoretical μ of a hole (blue data) as a function of temperature and related power-law fitting (T^n). Error bars represent the error propagated from the standard error on the fitting parameters (details in the Methods). Theoretical mobilities are given as an average over the a and b crystallographic directions of the herringbone layers of the two OSs as described in the text. The uncertainties obtained from the fitting are given for both theory and experiment. **c,d,** Violin plots representing IPR distribution (obtained from about 200 FOB-SH trajectories) as a function of temperature for DNTT and C8-DNTT-C8, respectively. Black bars in the centre represent the interquartile

range (IQR), defined as the difference between the 75th and 25th percentiles of the data, while the thinner black lines stretching from the centre represent Tukey's fences, defined as the first quartile minus 1.5 IQR and third quartile plus 1.5 IQR, respectively. Magenta and yellow dots represent the median and mean of the distribution, respectively. The mode of the distributions can be inferred by their maximum width. Note that in C8-DNTT-C8 the IPR distributions have longer tails at all temperatures compared to DNTT and the average IPR (⟨IPR⟩, where the angular brackets indicate an average over trajectories and time) decreases more strongly in C8-DNTT-C8 compared to DNTT, indicating more efficient quantum delocalization in the former system.

a similar power-law dependence (refer to the n values in Supplementary Fig. 8). Notably, ϕ is weakly temperature dependent (Supplementary Table 1). This independent analysis is thus fully consistent with the DA fitting.

To rationalize the experimental data, we ran a swarm of FOB-SH non-adiabatic dynamics trajectories at various temperatures. The mean squared displacement (MSD) of the wavefunction $\Psi(t)$ where t is time is evaluated with equation (11) 47,48 . From the MSD we can extract D and the mean values of the mobility within the a-b plane, $\mu_{(ab)} = (\mu_a + \mu_b)/2$, using equation $(10)^{47,48}$. The computed values were evaluated in the T range between 150 K and 400 K (Fig. 5a,b), where nuclear quantum effects are expected to be relatively small (specifically, since electronic couplings are considerable and tunnelling barriers along the main transport directions are not present)⁴⁹. The simulated mobility of C8-DNTT-C8 is about three times higher than in DNTT at r.t. This observation agrees quantitatively with the OPTP results (Fig. 5) and with previously reported literature OFET mobility values²⁹. Additionally, as shown in Supplementary Fig. 25, for DNTT, the simulated degree of transport anisotropy in the a and b crystallographic directions $(\mu_a/\mu_b \approx 1.5-2.0$, depending on the temperature) is consistent with previous theoretical estimates³¹ as well as other experimental OFET mobility measurements $(\mu_a/\mu_b \approx 1.3-1.7)^{34}$.

Non-adiabatic dynamics simulations confirm our previous experimental observation that while C8-DNTT-C8 features an almost T-independent D, DNTT shows a weakly activated D (Supplementary Fig. 10a,b). Computed mobilities (Fig. 5a,b) scale with $n=0.38\pm0.08$ and $n=0.83\pm0.06$ for DNTT and C8-DNTT-C8, respectively, in line with the experimental results. The remaining differences, for example, the discrepancies in the computed power law with respect to temperature and the absolute mobilities compared to experiment, could be due to several factors not included in the model, such as the presence of residual static defects or molecular misalignment, as well as inherent limitations of the computational method. Despite these residual uncertainties, both the experiment and computation agree on the higher r.t. mobility (that is, a factor of -3) and the steeper power-law scaling of C8-DNTT-C8 versus DNTT.

Outlook

The higher r.t. mobility and steeper power-law dependence in C8-DNTT-C8 compared to DNTT stem from the underlying transient

quantum (de)localization mechanism that mediates charge transport^{4,25}. At 300 K, the charge carrier wavefunction, $\Psi(t)$, is delocalized over 65 and 22 molecules in C8-DNTT-C8 and DNTT, respectively. The average size of $\Psi(t)$, \langle IPR \rangle in equation (9), averaged over time (yellow dots in Fig. 5c,d), aligns well with the extension of thermally accessible states at a given temperature (Fig. 4)⁵⁰.

Notably, though $\Psi(t)$ is a finite-size charge carrier—on average over the entire swarm of FOB-SH trajectories—each individual trajectory reveals that the charge carrier is essentially a highly dynamical 'flickering' object with the tendency to delocalize over an even larger number of molecules with respect to its average (see skewed IPR distribution in Fig. 5c,d). By following the typical evolution of $\Psi(t)$ at different temperatures, we find that, in several instances (shaded regions in Supplementary Fig. 18), it undergoes short-lived thermal intra-band excitations that bring $\Psi(t)$ from relatively localized tail states to more delocalized states closer to the middle of the valence band (Fig. 4). Such transient expansions of the wavefunction, by which the charge carrier can 'surf' highly delocalized electronic states, drive the wavefunction displacement to longer distances. The more extended the thermally accessible hole eigenstates at the top of the valence band, the higher the wavefunction delocalization and consequent long-range displacements that the charge on average can undergo.

The IPR distribution (at all temperatures) is shifted to higher values in C8-DNTT-C8 as compared to DNTT, and thermally accessible delocalized valence band states, as in the case of C8-DNTT-C8, favour a much broader tail at larger IPRs, forming a right-skewed distribution (Fig. 5c,d). These characteristics underpin the more effective transient (de)localization mechanism occurring in C8-DNTT-C8 and, thus, the larger mobility found in this system compared to DNTT (Supplementary Note 16). In particular, in Fig. 5c,d, we observe that the average IPR of $\Psi(t)$ decreases more strongly in C8-DNTT-C8 than in DNTT, qualitatively tracking the steepness of the mobility fall-off with temperature in the two systems. With decreasing temperature, in C8-DNTT-C8, the IPR distributions become skewed comparably more strongly towards higher IPR values than in DNTT. This means that the transient delocalization mechanism, ruling spatial displacements and mobility, is expected to become comparably more efficient in C8-DNTT-C8 than in DNTT upon lowering the temperature. Remarkably, these results can be traced to the shape of the state-resolved IPR reported in Fig. 4 (Supplementary Note 16). By zooming in to the tail of the thermally accessible states at different temperatures. as shown in Supplementary Fig. 20, we can see how the slope of the top valence band edge states (within a few k_BT) is much steeper in C8-DNTT-C8 compared to DNTT. In C8-DNTT-C8, thermally accessible states become consistently more delocalized with decreasing temperature than in DNTT. This larger delocalization partially offsets the energy penalty introduced by decreasing the thermal energy available for the carrier wavefunction to access those states (Supplementary Fig. 22). Thus, we argue that a favourable coupling-sign combination, as in the case of C8-DNTT-C8, is not only important for producing extended thermally accessible states that yield higher mobilities, but also favours an increasingly steeper slope of delocalized states at lower temperatures. In other words, the shape of the state-resolved delocalized DOS (which in turn depends on temperature, static and dynamic disorder, the strength of electron-phonon interactions, the coupling-sign relation and so on) arguably provides a fingerprint of the mobility's *T* dependence for these two high-mobility systems. These effects cannot be captured by standard theories such as hopping models or semiclassical band transport (see discussion in Supplementary Note 18).

The considerations made in this work likely apply more broadly to other high-mobility OSs (where $H_{kl} > \lambda/2$), though the trends might be somewhat blurred by other effects (amount of thermal disorder, unit cell area, the magnitude of the reorganization energy, sample purity and so on). In Supplementary Fig. 26, we consider the two best-known

OSs, pentacene and rubrene, and their experimental *T*-dependent mobilities. In pentacene, with a negative coupling-sign relationship (as for DNTT), *n* tends to be generally smaller than for rubrene, for which the coupling-sign relationship is positive (as for C8-DNTT-C8). The experimental r.t. mobility of pentacene is also lower than that of rubrene, echoing the comparison of DNTT and C8-DNTT-C8. These observations underline that the transient (de)localization mechanism at play is affected differently by the different underlying band structure features of the given OS (in addition to other electronic and structural properties).

In low-mobility OSs where the charge is fully localized by strong local electron–phonon interactions, the interference effects that made the relative sign of the coupling important gradually becomes less relevant, as one expects for pure hopping transport, and other effects may dominate. For instance, Shuai and coworkers showed that nuclear quantum effects substantially increase the transport rates, especially for systems with large λ values ^{51,52}. Therefore, OSs with a high activation energy barrier ($\Delta A^{\ddagger} = \lambda/4$) are likely subject to a comparably stronger increase of the mobility at lower temperature than at r.t. due to the possibility for the charge to tunnel through the activation barrier (tunnelling effects become less relevant at r.t. ⁴⁹). In addition, in the hopping regime, non-local electron–phonon coupling might enhance mobility through a phonon-assisted transport mechanism as predicted by Munn–Silbey theory ^{53,54} and further demonstrated by explicit non-adiabatic dynamics as well ⁵⁵.

In conclusion, our work provides a comprehensive description of charge transport in two record-mobility OSs, DNTT and C8-DNTT-C8, emphasizing how seemingly small changes in chemical structure profoundly impact their T-dependent charge carrier mobility. We highlight the remarkable agreement between experiment and theory as a definite demonstration that charge transport in high-mobility molecular semiconductors proceeds through a transient (de)localization mechanism at the foundation of their different power-law factors. We have shown that in DNTT and C8-DNTT-C8, which feature similar structure, lattice spacing, average couplings and even coupling fluctuations, the mobility and, importantly, the T dependence of the mobility can be substantially different. This difference can be traced to different sign combinations and degree of anisotropy of the largest nearest-neighbour couplings within the herringbone layers of these systems. While the importance of these two characteristics has been appreciated before for absolute mobilities in the context of transient localization theory, their relevance to the T-dependent mobility of the charge carriers has now been directly and quantitatively established using experiment and simulation.

Online content

Any methods, additional references, Nature Portfolio reporting summaries, source data, extended data, supplementary information, acknowledgements, peer review information; details of author contributions and competing interests; and statements of data and code availability are available at https://doi.org/10.1038/s41563-023-01664-4.

References

- Oberhofer, H., Reuter, K. & Blumberger, J. Charge transport in molecular materials: an assessment of computational methods. Chem. Rev. 117, 10319–10357 (2017).
- 2. Fratini, S., Mayou, D. & Ciuchi, S. The transient localization scenario for charge transport in crystalline organic materials. *Adv. Funct. Mater.* **26**, 2292–2315 (2016).
- Troisi, A. Charge transport in high mobility molecular semiconductors: classical models and new theories. *Chem. Soc. Rev.* 40, 2347–2358 (2011).
- Giannini, S. & Blumberger, J. Charge transport in organic semiconductors: the perspective from nonadiabatic molecular dynamics. Acc. Chem. Res. 55, 819–830 (2022).

- Chang, J.-F. et al. Hall-effect measurements probing the degree of charge-carrier delocalization in solution-processed crystalline molecular semiconductors. *Phys. Rev. Lett.* **107**, 066601 (2011).
- Sakanoue, T. & Sirringhaus, H. Band-like temperature dependence of mobility in a solution-processed organic semiconductor. *Nat. Mater.* 9, 736–740 (2010).
- Marumoto, K., Kuroda, S., Takenobu, T. & Iwasa, Y. Spatial extent of wave functions of gate-induced hole carriers in pentacene field-effect devices as investigated by electron spin resonance. *Phys. Rev. Lett.* 97, 256603 (2006).
- Matsui, H., Mishchenko, A. S. & Hasegawa, T. Distribution of localized states from fine analysis of electron spin resonance spectra in organic transistors. *Phys. Rev. Lett.* 104, 056602 (2010).
- Tsurumi, J. et al. Coexistence of ultra-long spin relaxation time and coherent charge transport in organic single-crystal semiconductors. *Nat. Phys.* 13, 994–998 (2017).
- Coropceanu, V. et al. Charge transport in organic semiconductors. Chem. Rev. 107, 926–952 (2007).
- 11. Karl, N. Charge carrier transport in organic semiconductors. Synth. Met. **133–134**, 649–657 (2003).
- Yi, H. T., Gartstein, Y. N. & Podzorov, V. Charge carrier coherence and Hall effect in organic semiconductors. Sci. Rep. 6, 23650 (2016).
- Podzorov, V., Menard, E., Rogers, J. A. & Gershenson, M. E. Hall effect in the accumulation layers on the surface of organic semiconductors. *Phys. Rev. Lett.* 95, 226601 (2005).
- Jurchescu, O. D., Baas, J. & Palstra, T. T. M. Effect of impurities on the mobility of single crystal pentacene. *Appl. Phys. Lett.* 84, 3061–3063 (2004).
- Laarhoven, H. A. V. et al. On the mechanism of charge transport in pentacene. J. Chem. Phys. 129, 044704 (2008).
- Fratini, S., Nikolka, M., Salleo, A., Schweicher, G. & Sirringhaus, H. Charge transport in high-mobility conjugated polymers and molecular semiconductors. *Nat. Mater.* 19, 491–502 (2020).
- Fratini, S. & Ciuchi, S. Bandlike motion and mobility saturation in organic molecular semiconductors. *Phys. Rev. Lett.* **103**, 266601 (2009).
- Mott, S. N. in Sir Nevill Mott 65 Years in Physics (eds Mott, N. F. & Alexandrov, A. S.) 657–684 (World Scientific,1995).
- Ciuchi, S., Fratini, S. & Mayou, D. Transient localization in crystalline organic semiconductors. *Phys. Rev. B* 83, 081202 (2011).
- Fratini, S., Ciuchi, S., Mayou, D., de Laissardière, G. T. & Troisi, A. A map of high-mobility molecular semiconductors. *Nat. Mater.* 16, 998–1002 (2017).
- Nematiaram, T., Padula, D., Landi, A. & Troisi, A. On the largest possible mobility of molecular semiconductors and how to achieve it. Adv. Funct. Mater. 30, 2001906 (2020).
- Nelson, T. R. et al. Non-adiabatic excited-state molecular dynamics: theory and applications for modeling photophysics in extended molecular materials. Chem. Rev. 120, 2215–2287 (2020).
- 23. Xie, W., Holub, D., Kubař, T. & Elstner, M. Performance of mixed quantum-classical approaches on modeling the crossover from hopping to bandlike charge transport in organic semiconductors. *J. Chem. Theory Comput.* **16**, 2071–2084 (2020).
- Wang, L., Qiu, J., Bai, X. & Xu, J. Surface hopping methods for nonadiabatic dynamics in extended systems. WIREs Comput. Mol. Sci. 10, e1435 (2020).
- Giannini, S. et al. Quantum localization and delocalization of charge carriers in organic semiconducting crystals. Nat. Commun. 10, 3843 (2019).
- Giannini, S., Carof, A., Ellis, M., Ziogos, O. G. & Blumberger, J. From atomic orbitals to nano-scale charge transport with mixed quantum/classical non-adiabatic dynamics: method, implementation and application. Ch. 6, 172–202 (2021).

- Peng, B., He, Z., Chen, M. & Chan, P. K. L. Ultrahigh on-current density of organic field-effect transistors facilitated by molecular monolayer crystals. *Adv. Funct. Mater.* 32, 2202632 (2022).
- 28. Mitsui, C. et al. High-performance solution-processable N-shaped organic semiconducting materials with stabilized crystal phase. *Adv. Mater.* **26**, 4546–4551 (2014).
- Schweicher, G. et al. Chasing the 'killer' phonon mode for the rational design of low-disorder, high-mobility molecular semiconductors. Adv. Mater. 31, 1902407 (2019).
- Xi, J., Long, M., Tang, L., Wang, D. & Shuai, Z. First-principles prediction of charge mobility in carbon and organic nanomaterials. *Nanoscale* 4, 4348–4369 (2012).
- Sánchez-Carrera, R. S., Atahan, S., Schrier, J. & Aspuru-Guzik, A. Theoretical characterization of the air-stable, high-mobility dinaphtho[2,3-b:2'3'-f]thieno[3,2-b]-thiophene organic semiconductor. J. Phys. Chem. C 114, 2334–2340 (2010).
- 32. Sokolov, A. N. et al. From computational discovery to experimental characterization of a high hole mobility organic crystal. *Nat. Commun.* **2**, 437 (2011).
- Rußegger, N. et al. Molecular charge transfer effects on perylene diimide acceptor and dinaphthothienothiophene donor systems. J. Phys. Chem. C 126, 4188–4198 (2022).
- 34. Xie, W. et al. Temperature-independent transport in high-mobility dinaphtho-thieno-thiophene (DNTT) single crystal transistors. *Adv. Mater.* **25**, 3478–3484 (2013).
- 35. Huang, Y. et al. Effectively modulating thermal activated charge transport in organic semiconductors by precise potential barrier engineering. *Nat. Commun.* **12**, 21 (2021).
- 36. Ulbricht, R., Hendry, E., Shan, J., Heinz, T. F. & Bonn, M. Carrier dynamics in semiconductors studied with time-resolved terahertz spectroscopy. *Rev. Mod. Phys.* **83**, 543–586 (2011).
- 37. Hoberg, C., Balzerowski, P., Ockelmann, T. & Havenith, M. Ultrafast solvation dynamics probed by optical-pump THz-probe spectroscopy. In 2018 43rd International Conference on Infrared, Millimeter, and Terahertz Waves (IRMMW-THz) (IEEE, 2018).
- Jepsen, P. U., Cooke, D. G. & Koch, M. Terahertz spectroscopy and imaging – modern techniques and applications. *Laser Photon. Rev.* 5, 124–166 (2011).
- Glover, R. E. & Tinkham, M. Transmission of superconducting films at millimeter-microwave and far infrared frequencies. *Phys. Rev.* 104, 844–845 (1956).
- 40. Huggard, P. G. et al. Drude conductivity of highly doped GaAs at terahertz frequencies. *J. Appl. Phys.* **87**, 2382–2385 (2000).
- Fratini, S., Ciuchi, S. & Mayou, D. Phenomenological model for charge dynamics and optical response of disordered systems: application to organic semiconductors. *Phys. Rev. B* 89, 235201 (2014).
- Li, Z. Q. et al. Light quasiparticles dominate electronic transport in molecular crystal field-effect transistors. *Phys. Rev. Lett.* 99, 016403 (2007).
- 43. Fischer, M., Dressel, M., Gompf, B., Tripathi, A. K. & Pflaum, J. Infrared spectroscopy on the charge accumulation layer in rubrene single crystals. *Appl. Phys. Lett.* **89**, 182103 (2006).
- 44. Yada, H. et al. Carrier dynamics of rubrene single-crystals revealed by transient broadband terahertz spectroscopy. *Appl. Phys. Lett.* **105**, 143302 (2014).
- 45. Harrelson, T. F. et al. Direct probe of the nuclear modes limiting charge mobility in molecular semiconductors. *Mater. Horiz.* **6**, 182–191 (2019).
- Sleigh, J. P., McMahon, D. P. & Troisi, A. Effect of the intermolecular thermal motions on the tail of the electronic density of states in polyacene crystals. *Appl. Phys. A Mater. Sci. Process.* 95, 147–152 (2009).

- Giannini, S., Ziogos, O. G., Carof, A., Ellis, M. & Blumberger, J. Flickering polarons extending over ten nanometres mediate charge transport in high-mobility organic crystals. Adv. Theory Simul. 3, 2070021 (2020).
- 48. Carof, A., Giannini, S. & Blumberger, J. How to calculate charge mobility in molecular materials from surface hopping non-adiabatic molecular dynamics-beyond the hopping/band paradigm. *Phys. Chem. Chem. Phys.* **21**, 26368–26386 (2019).
- Ghosh, S., Giannini, S., Lively, K. & Blumberger, J. Nonadiabatic dynamics with quantum nuclei: simulating charge transfer with ring polymer surface hopping. *Faraday Discuss.* 221, 501–525 (2020).
- Carof, A., Giannini, S. & Blumberger, J. Detailed balance, internal consistency, and energy conservation in fragment orbital-based surface hopping. J. Chem. Phys. 147, 214113 (2017).
- 51. Jiang, Y. et al. Nuclear quantum tunnelling and carrier delocalization effects to bridge the gap between hopping and bandlike behaviors in organic semiconductors. *Nanoscale Horiz.* **1**, 53–59 (2016).
- 52. Shuai, Z., Li, W., Ren, J., Jiang, Y. & Geng, H. Applying Marcus theory to describe the carrier transports in organic semiconductors: limitations and beyond. *J. Chem. Phys.* **153**, 080902 (2020).

- 53. Li, W., Ren, J. & Shuai, Z. A general charge transport picture for organic semiconductors with nonlocal electron-phonon couplings. *Nat. Commun.* **12**, 4260 (2021).
- Munn, R. W. & Silbey, R. Theory of electronic transport in molecular crystals. II. Zeroth order states incorporating nonlocal linear electron-phonon coupling. J. Chem. Phys. 83, 1843–1853 (1985).
- 55. Giannini, S., Carof, A. & Blumberger, J. Crossover from hopping to band-like charge transport in an organic semiconductor model: atomistic nonadiabatic molecular dynamics simulation. *J. Phys. Chem. Lett.* **9**, 3116–3123 (2018).

Publisher's note Springer Nature remains neutral with regard to jurisdictional claims in published maps and institutional affiliations.

Springer Nature or its licensor (e.g. a society or other partner) holds exclusive rights to this article under a publishing agreement with the author(s) or other rightsholder(s); author self-archiving of the accepted manuscript version of this article is solely governed by the terms of such publishing agreement and applicable law.

@ The Author(s), under exclusive licence to Springer Nature Limited 2023

Methods

Materials and sample preparation

DNTT (Sigma-Aldrich, 99% purity) was used as received. C8-DNTT-C8 was synthesized according to previously described procedures⁵⁶. The DNTT films and C8-DNTT-C8 films were prepared by organic molecular beam deposition in an ultra-high vacuum chamber with a base pressure of 10⁻⁸ mbar. For deposition, each compound was resistively heated in crucibles in Knudsen cells, and the deposition rate and film thickness were monitored during preparation by a quartz crystal microbalance, calibrated using X-ray reflectivity measurements. DNTT and C8-DNTT-C8 films of 100 nm and 500 nm thickness were prepared over 1 cm² fused silica substrates with a growth rate of 20 Å min⁻¹.

Optical-pump/THz-probe spectroscopy

The details of the THz set-up are described in ref. 57. Briefly, we operate the THz spectrometer by Ti:sapphire amplified pulsed laser system with the following output features: 800 nm central wavelength, duration of ~50 fs and repetition rate of 1 kHz. The THz field is generated using optical rectification in a ZnTe crystal (along the <110> orientation). The THz field transmitted through the sample is measured in the time domain at a chosen delay time, using electro-optical sampling in a second ZnTe crystal. The bandwidth of the THz pulse is ~2 THz. Optical excitations of the OS samples are conducted by 400 nm pulses, which are generated by second harmonic generation in a beta barium borate (BBO) crystal. The conductivity of pump-induced charge carriers was studied by measuring the THz absorption induced by photoinjected charges. Specifically, we monitored the peak absorption of the THz field $(\Delta E = E_{pump} - E)$ by fixing the sampling beam as a function of the relative arrival between the pump and the probe, that is, the pump-probe delay time. E and E_{pump} are the THz fields transmitted through the photoexcited and unexcited sample, respectively. We then infer the mobility as a function of pump-probe delay time, that is, $\phi\mu$, by applying the thin-film approximation³⁹ (more details are given in Supplementary Note 2), following

$$\frac{\sigma}{N_{\rm abs_vol}} = \left(-\frac{\varepsilon_0 c (n_{\rm sub} + n_{\rm air})}{l} \frac{\Delta E}{E}\right) \frac{l}{N_{\rm abs}} = \frac{Ne\mu}{N_{\rm abs_vol}} \propto \phi \mu \tag{1}$$

where $N_{\rm abs}$ is the absorbed sheet photon density, ε_0 is the vacuum permittivity, $n_{\rm sub}=1.96$ is the THz refractive index of fused silica, $n_{\rm air}\approx 1$ is the refractive index of the air, c is the speed of light, and l is the thickness of the OS films. The $N_{\rm abs}$ is obtained as the product of the incident photon density and the absorbance percentage. The $N_{\rm abs,vol}$ is the number of absorbed photons per volume. During the T-dependent OPTP measurements, the samples were placed inside a cryostat under vacuum conditions ($<2\times 10^{-4}$ mbar). Importantly, due to the transient nature (-1 ps duration) of the THz pulses, the charge carriers are driven over a short length scale (-10 nm), minimizing the probability of charge carriers interacting with defects, thereby making THz spectroscopy ideal for studying intrinsic local charge carrier mobility in OS films. This technique has been widely applied to understanding charge transport effects in inorganic semiconductors and high-mobility organic semiconductors 44,58 (in both thin-film 59 and dispersion geometries 60).

Drude-Anderson model

The DA model was derived in ref. 41 by Fratini et al. to account for the suppression of the conductivity, $\sigma(v)$, in the low frequency (v) range due to the presence of dynamical disorder induced by thermal intermolecular vibrations. The DA model describes the transport of transiently localized charge carriers involving three different time regimes. Initially, diffusive transport of free carriers occurs following semiclassical Boltzmann theory with an elastic scattering time τ . Then, a second timescale τ_b (> τ) sets in that accounts for 'backscattering' events leading to the localization of charges due to molecular disorder. The dynamical nature of thermal disorder is included via a third, longer

timescale, $\tau_{\rm in}$, which is inversely proportional to the frequency of the molecular vibrations coupled to the charge carrier. The DA model describes the transport of charges that are subject to localization (due to backscattering events) but that can further diffuse over a distance L, called the localization length, with a rate $1/\tau_{\rm in}$, owing to molecular vibrations that can trigger charge diffusion and mobility (equation (4))⁴¹. In essence, the DA model generalizes other phenomenological models used to fit the photoconductivity response by addressing localization/delocalization induced by dynamic disorder. Most importantly, DA goes beyond the Drude–Smith model 61,62 , which was derived to describe charge carrier localization effects from static disorder (a discussion of the latter model is in Supplementary Note 6).

The DA formula reads as follows:

$$\sigma(v) = \frac{Ne^2L^2}{\tau_b - \tau} \frac{\tanh\left(\frac{hv}{2k_B\tau}\right)}{hv} \left(\frac{1}{1 + \frac{\tau}{\tau_{lo}} - i2\pi v\tau} - \frac{1}{1 + \frac{\tau_{lo}}{\tau_{lo}} - i2\pi v\tau_b}\right)$$
(2)

where τ represents the elastic scattering; τ_b is the backscattering time $(\tau_b > \tau)$, introduced to describe electron localization at longer times; and τ_{in} is the inelastic time related to the slow intermolecular motion responsible for the suppression of the long-time backscattering restoring charge carrier diffusion ⁴¹. According to this model, besides the three different timescales, the product NL^2 between the density of charges (N) and the squared localization length (L^2) constitutes an additional fitting parameter.

In Fig. 3, we have fitted the photoconductivity data with the DA formula in equation (2) following the procedure outlined in ref. 44. Particularly, to limit the number of free parameters, we set τ/τ_b to 0.1. We checked that changing this ratio between 0.1 and 0.01 does not appreciably affect the results. We also set τ_{in} to be a globally shared parameter at all temperatures because it is a material property that can be assumed independent of temperature⁴⁴. We verified the quality of this assumption in Supplementary Fig. 27 by explicitly computing the power spectral density of the electronic coupling fluctuations directly affected by intermolecular nuclear vibrations. We also verified that even leaving it as a free parameter, τ_{in} does not change significantly with temperature. To extract N from the product NL^2 we assumed that L^2 can be replaced by the theoretical value L^2_{th} calculated using the analytic expression in equation (11) derived within the transient localization theory framework (see Supplementary Note 23). We refer to N calculated from the DA model in this manner as $N_{\rm DA}$. We estimated this value to be $N_{\rm DA} = 1.4 \times 10^{18} \, {\rm cm^{-3}}$ and $3.8 \times 10^{17} \, {\rm cm^{-3}}$ in DNTT and C8-DNTT-C8, respectively, when averaged over all temperatures (Supplementary Table 1). As an additional validation that N remains substantially temperature independent, we also calculated this value using the Drude-Smith fitting of our data (N_{DS} ; as detailed in Supplementary Note 6).

The DA model⁴¹ allows us to recover the necessary parameters to calculate the d.c. conductivity in the limit $v \rightarrow 0$ as

$$\sigma_{\text{d.c.}}(T) \cong \frac{Ne^2}{k_{\text{B}}T} \frac{L^2}{2\tau_{\text{in}}} \tag{3}$$

and so, the mobility in the dilute density carrier's regime becomes

$$\mu = \frac{\sigma_{\rm d.c.}}{Ne} \cong \frac{e}{k_{\rm B}T} \frac{L^2}{2\tau_{\rm in}}.$$
 (4)

From the comparison between equation (3) and equation (10) in the following, it is easy to see that the diffusion coefficient can be written as $D \cong \frac{L^2}{2r_0}$.

$FOB-SH\,non-adiabatic\,molecular\,dynamics\,of\,hole\,transport$

 $When it comes to the study of application-relevant nanoscale systems, \\ mixed quantum-classical non-adiabatic dynamics using either a fully \\$

atomistic^{4,47} or a coarse-grained description of the nuclear degrees of freedom^{24,63} have proven to be extremely powerful to accurately propagate charge carriers^{25,47,63} or excitons⁶⁴⁻⁶⁷ in OSs. The advantage of non-perturbative algorithms is that no limiting assumptions on the actual charge carrier dynamics need to be introduced, as the coupled charge-nuclear motion is solved explicitly in real time. The wavefunction undergoes (transient) quantum (de)localization along its time-dependent dynamics, passing from localized to more delocalized states under the influence of thermal motion. Among various techniques, FOB-SH stands out as a fully atomistic mixed quantum-classical approach that allows the propagating of the electron-nuclear motion in real time for large nanoscale systems. The FOB-SH methodology has been described in detail in previous works 4,26,47,48. Here, we give only a very brief summary of the relevant equations. As is common in many OSs4, the valence band of DNTT and C8-DNTT-C8 is well described by the following one-particle Hamiltonian (as verified in Supplementary Fig. 17):

$$H(t) = \sum_{k}^{M} \epsilon_{k}(t) |\phi_{k}\rangle \langle \phi_{k}| + \sum_{k \neq l}^{M} H_{kl}(t) |\phi_{k}\rangle \langle \phi_{l}|$$
 (5)

where $\phi_k = \phi_k(R(t))$ is the (orthogonalized) HOMO of molecule k for hole transport; M the total number of molecules whose orbitals contribute to form the basis of the Hamiltonian; R(t) are the time-dependent nuclear coordinates; $\varepsilon_k(t) = \varepsilon_k(R(t))$ is the site energy, that is, the potential energy of the state with the hole located at site k; and $H_{kl}(t) = H_{kl}(R(t))$ is the electronic coupling between ϕ_{k} and ϕ_{l} . The Hamiltonian in equation (5) represents the core of the FOB-SH method. All Hamiltonian matrix elements, that is, site energies and couplings, depend on the nuclear coordinates, which, in turn, depend on time, as determined by the nuclear (molecular) dynamics. To open up applications to large supercell sizes, necessary to accurately compute charge transport properties in high-mobility OSs, the Hamiltonian matrix elements are calculated on the fly using a combination of parametrized classical force fields for site energies⁴⁷ and a very efficient analytic overlap method^{68,69} for the computation of the electronic couplings. A full description of the technical details and reference calculations needed is given in Supplementary Note 9.

Concerning the propagation of the coupled electron–nuclear motion, FOB-SH relies on a swarm of classical trajectories which, according to Tully's algorithm⁷⁰, approximate the evolution of a quantum wavepacket. In FOB-SH the hole carrier associated with each of the classical trajectories is described by a time-dependent one-particle wavefunction, $\Psi(t)$, expanded in the same (localized) basis that is used to represent the Hamiltonian equation (5):

$$\Psi(t) = \sum_{l}^{M} u_{l}(t)\phi_{l}(R(t)) \tag{6}$$

where u_l are the expansion coefficients. The time evolution of the wavefunction is obtained by solving the time-dependent Schrödinger equation, which, using $\Psi(t)$ in equation (6), becomes the following:

$$i\hbar\dot{u}_{k}(t) = \sum_{l}^{M} u_{l}(t) \left(H_{kl}(R(t)) - i\hbar d_{kl}(R(t)) \right) \tag{7}$$

where $d_{kl} = \langle \phi_k | \dot{\phi}_l \rangle$ are the non-adiabatic coupling elements and \hbar the reduced Planck's constant. The nuclear degrees of freedom are propagated according to Newton's equation of motion on one of the potential energy surfaces, ψ_a , obtained by diagonalizing the Hamiltonian equation (5) and denoted as E_a (a indicates the active surface on which the nuclear trajectory is running). The nuclear motion couples to the motion of the charge carrier via the dependences on R(t) in equation (7), resulting in diagonal and off-diagonal electronphonon coupling. Notably, the coupling (or feedback) from the

charge to the nuclear motion is accounted for by transitions of the nuclear dynamics ('hops') from the potential energy surface of the active eigenstate *a* to the potential energy surface of another eigenstate *j* using Tully's surface hopping probability⁷⁰. A detailed description of the algorithm is given in ref. 26. FOB-SH is used in combination with some important extensions of the original surface hopping method⁷⁰ that are necessary for accurate dynamics: decoherence correction, removal of decoherence-correction-induced artificial long-range charge transfers, tracking of trivial surface crossings and adjustment of the velocities in the direction of the non-adiabatic coupling vector in the case of a successful surface hop. We refer to refs. 26,48,50,55 for a detailed description and discussion of the importance of these additions to the original fewest-switches surface hopping method⁷⁰.

Delocalization and mean squared displacement

A common measure used to quantify the delocalization of a given eigenstate ψ_i of the Hamiltonian in equation (5) is the IPR_i:

$$IPR_{i}(t) = \frac{1}{N_{\text{traj}}} \sum_{n=1}^{N_{\text{traj}}} \frac{1}{\sum_{k}^{M} \left| U_{ki}^{(n)}(t) \right|^{4}}$$
(8)

where $U_{kl}^{(n)}(t)$ are the components of the eigenvector ψ_i (that is, adiabatic state i), in trajectory n at a given time t and N_{traj} the total number of trajectories. Note that ψ_i can be represented in terms of the localized site basis by $\psi_i = \sum_k^M U_{kl} \phi_k$. The numerical value of the IPR represents the number of molecules (sites) ψ_i is delocalized over. In Fig. 4, this quantity is binned together with the energy of the corresponding state, i, over configurations to produce a two-dimensional histogram. IPR $_i$ can also be Boltzmann energy weighted to give a thermal average IPR, indicated in the text as $\langle \text{IPR} \rangle_B$.

A similar definition can be used to describe the delocalization of the carrier wavefunction $\Psi(t)$, obtained by directly solving equation (7) along time. In this case, the IPR becomes the following:

$$IPR(t) = \frac{1}{N_{\text{traj}}} \sum_{n=1}^{N_{\text{traj}}} \frac{1}{\sum_{k}^{M} |u_{k}^{(n)}(t)|^{4}}$$
(9)

where $u_k^{(n)}(t)$ are the expansion coefficients of the wavefunction in equation (6) at a given time t, in trajectory n. The latter definition can be averaged over time to get an average charge carrier size, $\langle IPR \rangle$. Equations (8) and (9) are equivalent only when the wavefunction of the system is a pure state (that is, an adiabatic state i of the system). Although, quantum decoherence pushes the wavefunction to resemble an adiabatic state, generally it remains a superposition of several adiabatic states with different weights. Equation (9) takes this mixing into account and is more general in characterizing the charge carrier size (and less affected by sudden changes in wavefunction character and trivial crossings⁴⁸).

The solution of equation (7) gives also the possibility to compute the charge carrier mobility tensor $\mu_{\alpha\beta}$ (where α and β represent Cartesian coordinates, x, y or z) as a function of temperature. In particular

$$\mu_{\alpha\beta} = \frac{eD_{\alpha\beta}}{k_{\rm B}T} \tag{10}$$

where e is the elementary charge, $k_{\rm B}$ is the Boltzmann constant and T is the temperature. In this work, the a and b crystallographic directions of the a-b plane of DNTT and C8-DNTT-C8 (which are both monoclinic) were chosen parallel to the Cartesian coordinates x and y. In this representation, the off-diagonal components of the mobility tensor are zero due to symmetry, and one can consider just the diagonal tensor components (along the a and b crystallographic directions).

The diffusion tensor components, $D_{\alpha\beta} = \frac{1}{2} \lim_{t \to \infty} \frac{\mathrm{dMSD}_{\alpha\beta}(t)}{\mathrm{d}t}$, can be obtained as the time derivative of the MSD along the nine Cartesian components (MSD $_{\alpha\beta}$) using

$$\mathsf{MSD}_{\alpha\beta} = \frac{1}{N_{\mathsf{traj}}} \sum_{n=1}^{N_{\mathsf{traj}}} \langle \Psi^{(n)}(t) | (\alpha - \alpha_{0,n}) (\beta - \beta_{0,n}) | \Psi^{(n)}(t) \rangle \tag{11}$$

where $\alpha_{0,n}$ and $\beta_{0,n}$ are the initial positions of the centre of charge in trajectory n, with $\alpha_{0,n} = \langle \Psi^{(n)}(0) | \alpha | \Psi^{(n)}(0) \rangle$.

Simulation details

The simulation protocol employed in this work broadly follows the one devised in our previous works^{25,47}. For both DNTT and C8-DNTT-C8, a series of supercells of increasing size were built from the experimental crystallographic unit cell. The dimensions of the largest supercells constructed are summarized in Supplementary Table 2. These supercells were equilibrated in periodic boundary conditions for the neutral state at 150 K, 200 K, 250 K, 300 K, 350 K and 400 K for 500 ps in the canonical (NVT) ensemble using a Nosé-Hoover thermostat. This step was followed by at least 250 ps equilibration in the microcanonical (NVE) ensemble. In both cases, a nuclear time step of $\Delta t = 1$ fs was used. From the NVE trajectories, an uncorrelated set of positions and velocities was chosen as the starting configurations for FOB-SH simulations. About a thousand molecules of DNTT and C8-DNTT-C8 within their respective rectangular region of the a-b high-mobility plane were treated as electronically active; that is, their HOMO orbitals were used as molecular sites for the construction of the electronic Hamiltonian in equation (5) (Supplementary Table 2). All other molecules of the supercell were treated as electronically inactive and interacted with the active region only via non-bonded interactions. FOB-SH non-adiabatic dynamics simulations were carried out with a much smaller nuclear time step compared to the standard molecular dynamics equilibration step (that is, $\Delta t = 0.05$ fs for DNTT and $\Delta t = 0.1$ fs for C8-DNTT-C8). The electronic time step for the integration of equation (7) using the Runge-Kutta algorithm to the fourth order was five times smaller than the nuclear time step ($\delta t = \Delta t/5$). The small nuclear time steps used in FOB-SH were necessary to efficiently tackle trivial crossings and to achieve an accurate dynamic. Additionally, all FOB-SH simulations applied state tracking for an automatic detection of trivial crossings and a projection algorithm for removal of decoherence-correction-induced artificial long-range charge transfer^{26,47,48}. For each of the two systems, from about 200 to 300 classical trajectories of length 0.8 to 1 ps, depending on the size of the system, were run to extract the MSD (equation (11)) and related mobility values for all five different temperatures. For each temperature, the in-plane mobility $(\mu_{(ab)})$ was calculated and averaged over at least two different supercell sizes to reduce numerical uncertainty as much as possible (Supplementary Table 7). Convergence of the mobilities of both systems as a function of system size has been checked and reported in Supplementary Fig. 24. The initial carrier wavefunction was chosen to be localized on a single active molecule $m, \Psi(0) = \phi_m$, and propagated in time according to the surface hopping algorithm in the NVE ensemble. Notably, even though the short-time relaxation dynamics of the wavefunction (which is a linear combination of the valence band states) depends on the choice of the initial condition, the long-time diffusive dynamics, diffusion constant and average IPR (equation (9)) are the same for different initial states. This is because FOB-SH fulfils detailed balance to a very good approximation thanks to the adjustment of the velocities in the direction of the non-adiabatic coupling vector^{26,50}. This essential condition, together with a decoherence correction³⁸, ensures that the populations of the valence band states reach thermal equilibrium at long times and avoid the infinite temperature problem of Ehrenfest dynamics. All simulations were carried out with our in-house implementation of FOB-SH in the CP2K simulation package⁷¹.

Data availability

The datasets generated and/or analysed during the current study are available in the Zenodo repository, https://zenodo.org/record/8109807. The full data for this study total a couple of terabytes and are in cold storage accessible by the corresponding authors and available upon reasonable request.

Code availability

The custom FOB-SH code for non-adiabatic molecular dynamics, the python code used for the DA analysis and other post-processing tools used for this study are available from the corresponding authors upon request.

References

- 56. Kang, M. J. et al. Alkylated dinaphtho[2,3-b:2',3'-f]thieno[3,2-b] thiophenes (Cn-DNTTs): organic semiconductors for high-performance thin-film transistors. *Adv. Mater.* **23**, 1222–1225 (2011).
- 57. Beard, M. C., Turner, G. M. & Schmuttenmaer, C. A. Terahertz spectroscopy. J. Phys. Chem. B 106, 7146–7159 (2002).
- Yada, H. et al. Evaluating intrinsic mobility from transient terahertz conductivity spectra of microcrystal samples of organic molecular semiconductors. Appl. Phys. Lett. 115, 143301 (2019).
- 59. D'Angelo, F., Mics, Z., Bonn, M. & Turchinovich, D. Ultra-broadband THz time-domain spectroscopy of common polymers using THz air photonics. *Opt. Express* **22**, 12475 (2014).
- Wang, Z. Y. et al. Correlating charge transport properties of conjugated polymers in solution aggregates and thin-film aggregates. Angew. Chem. Int. Ed. 60, 20483–20488 (2021).
- Smith, N. V. Drude theory and the optical properties of liquid mercury. *Phys. Lett. A* 26, 126–127 (1968).
- 62. Smith, N. Classical generalization of the Drude formula for the optical conductivity. *Phys. Rev. B* **64**, 155106 (2001).
- 63. Wang, L., Prezhdo, O. V. & Beljonne, D. Mixed quantum-classical dynamics for charge transport in organics. *Phys. Chem. Chem. Phys.* **17**, 12395–12406 (2015).
- 64. Giannini, S. et al. Exciton transport in molecular organic semiconductors boosted by transient quantum delocalization. *Nat. Commun.* **13**, 2755 (2022).
- Sneyd, A. J., Beljonne, D. & Rao, A. A new frontier in exciton transport: transient delocalization. J. Phys. Chem. Lett. 13, 6820–6830 (2022).
- 66. Sneyd, A. J. et al. Efficient energy transport in an organic semiconductor mediated by transient exciton delocalization. *Sci. Adv.* **7**, eabh4232 (2021).
- Prodhan, S., Giannini, S., Wang, L. & Beljonne, D. Long-range interactions boost singlet exciton diffusion in nanofibers of π-extended polymer chains. J. Phys. Chem. Lett. 12, 8188–8193 (2021).
- Gajdos, F. et al. Ultrafast estimation of electronic couplings for electron transfer between π-conjugated organic molecules.
 J. Chem. Theory Comput. 10, 4653–4660 (2014).
- Ziogos, O. G. & Blumberger, J. Ultrafast estimation of electronic couplings for electron transfer between π-conjugated organic molecules. II. J. Chem. Phys. 155, 244110 (2021).
- 70. Tully, J. C. Molecular dynamics with electronic transitions. *J. Chem. Phys.* **93**, 1061–1071 (1990).
- Kühne, T. D. et al. CP2K: an electronic structure and molecular dynamics software package – Quickstep: efficient and accurate electronic structure calculations. J. Chem. Phys. 152, 194103 (2020).

Acknowledgements

S.G. and M. Bardini acknowledge C. Quarti for useful discussions. We are grateful to H. Burg and R. Berger for conducting scanning

force microscopy measurements. This work received funding from the European Union's Horizon 2020 research and innovation programme under Marie Sklodowska-Curie grant no. 811284. J.H., K.B. and F.S. acknowledge funding by the German Research Foundation (BR4869/4-1 and SCHR 700/40-1). G.S. acknowledges financial support from the Francqui Foundation (Francqui Start-Up Grant) and the Belgian National Fund for Scientific Research (FNRS) for financial support through research project COHERENCE2 (N°F.4536.23). Y.H.G. is thankful to the FNRS for financial support through research projects Pi-Fast (no. T.0072.18) and Pi-Chir (no. T.0094.22). J.J.G. gratefully acknowledges support from the Alexander von Humboldt Foundation. The work in Mons has been funded by the Fund for Scientific Research (FRS) of FNRS within the Consortium des Equipements de Calcul Intensif (CECI) under grant 2.5020.11, and by the Walloon Region (ZENOBE Tier-1 supercomputer) under grant 1117545. G.S. is a FNRS Research Associate. D.B. is a FNRS research director.

Author contributions

S.G. performed most of the quantum chemical calculations presented in this work and performed related data analysis (with input from J.E. and M. Bardini). M. Bardini and S.G. ran non-adiabatic dynamics simulations of charge transport for the systems investigated in this work. L.D.V. conducted the THz spectroscopy experiments and analysed the data together with M. Bardini. J.J.G., J.H. and K.B. prepared samples. L.D.V. and S.G. also performed the analysis of the experimental data using the DA model. M.V. synthesized C8-DNTT-C8.

G.S. contributed to sample preparation and data interpretation. J.J.G. performed X-ray diffraction measurements. M. Bonn and Y.H.G. initiated the experimental study of charge transport in thienoacene semiconductors, at short length scales and timescales. D.B., J.B., H.I.W., F.S. and M. Bonn contributed to the data interpretation, and D.B., H.I.W. and M. Bonn supervised all aspects of the research. S.G., L.D.V., H.I.W. and D.B. designed the research and wrote the manuscript. All authors reviewed and discussed the manuscript.

Competing interests

The authors declare no competing interests.

Additional information

Supplementary information The online version contains supplementary material available at https://doi.org/10.1038/s41563-023-01664-4.

Correspondence and requests for materials should be addressed to Samuele Giannini, Hai I. Wang, Mischa Bonn or David Beljonne.

Peer review information *Nature Materials* thanks Simone Fratini, Zhigang Shuai, Jun Takeya and the other, anonymous, reviewer(s) for their contribution to the peer review of this work.

Reprints and permissions information is available at www.nature.com/reprints.